## TIMBERLUX

10

ř.


4

Understanding the value of having distinguished blinds in one's home and its effect on the way we feel remains undisputed.

Experience quality with all your senses.


## **TIMBERLUX**<sup>™</sup>











































TIMBERLUX		
	STANDARD DEFAULT	OPTIONAL VARIATION
Headrail	Colour Match	n/a
Tassel	Colour Match	Brushed Aluminium Tassel
Таре	Colour Match	Please specify
Cords	Colour Match	Please specify
Ladder	Colour Match	Please specify
Cord Condenser	Brushed Aluminium	n/a
Bottom Button	Colour Match	n/a
Tape Plate	Brushed Aluminium	n/a
Valance	Plain (no mitre)	No valance  Plain with single return Plain with double return
Valance Size	12mm wider than blind	Please specify
Raise Control	Right hand side	Left hand side
Tilt Control	Left hand side	Right hand side
Staining	End staining only	n/a
Brackets	End fix & centre support	Top fix swivel/ Hold down/Extension
Branding Badge	Timberlux ™	No branding badge
Additional Info	Width - 305mm - 2438mm (Larger sizes available subject to stock) • Drop - 305mm - 3500mm (Larger sizes available - subject to conditions) • Slat size - 25mm,35mm,50mm & 65mm • 65mm, Exotic and Zebrano woods have a maximum width of 2438mm • Where applicable Contemporary or Traditional style valance must be specified • Raise and tilt controls can be placed on same side if required (only available for blinds with a width between 456mm & 1400mm) • Punch holes are not stained • Motorised tilt and raise/lower option available (Blind must be wider than 550mm for motorised option. Requested limits set before dispatch)	

TIMBERLUX PRIVACY		
	STANDARD DEFAULT	OPTIONAL VARIATION
Headrail	Colour Match	n/a
Tassel	Brushed Aluminium Tassel	n/a
Таре	n/a	n/a
Cords	Colour Match	Please specify
Ladder	Colour Match	Please specify
Bottom Button	Clear plastic	n/a
Cord Condenser	Brushed Aluminium	n/a
Valance	Plain (no mitre)	No valance • Plain with single return • Plain with double return
Valance Size	12mm wider than blind	n/a
Raise Control	Right hand side	Left hand side
Tilt Control	Left hand side	Right hand side
Staining	n/a	n/a
Brackets	End fix & centre support	Top fix swivel/ Hold down/Extension
Branding Badge	Timberlux ™	No branding badge
Additional Info	Width - 305mm - 2438mm • Drop - 305mm - 3500mm (Larger sizes available - subject to conditions) • Slat size - 50mm (45mm with 5mm angled lip) • Raise and tilt controls can be placed on same side if required (only available for blinds with a width between 456mm & 1400mm).	

Terms and conditions apply.



timberlux.co.uk